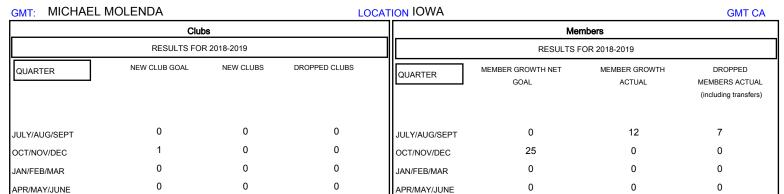
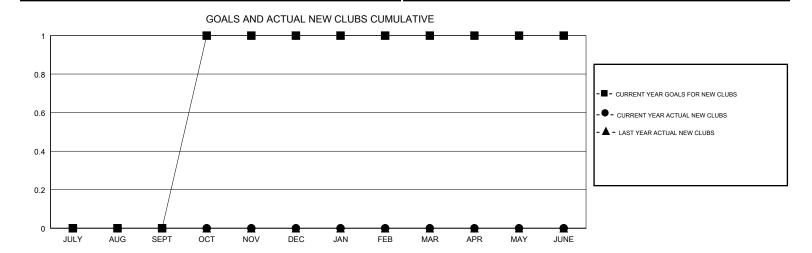


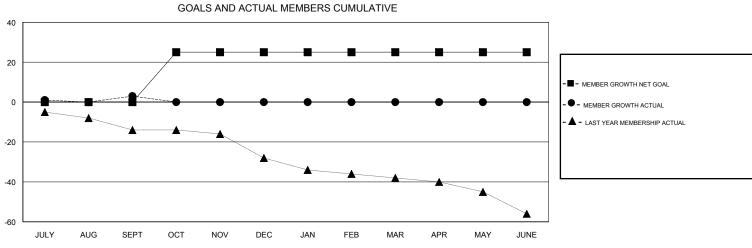
MONTHLY MEMBERSHIP PROGRESS REPORT

District 9 SE

Results as of: 09/30/2018







DROPPED CLUBS: 0 DROPPED MEMBERS		9 CLUBS OF 48 ADDED 1 OR MORE NEW MEMBERS	GENDER DISTRIBUTION MALE 789 (70.07%) FEMALE 337 (29.93%) Women Percentage Fiscal Year Goal: 32%	
DECEASED	0	CLICK HERE FOR CUMULATIVE MEMBERSHIP DATA	TOTAL FAMILY UNIT MEMBERS	230
CLUB CANCELLED OTHER	0 7		FAMILY MEMBERS PAYING HALF	115
TOTAL	7			